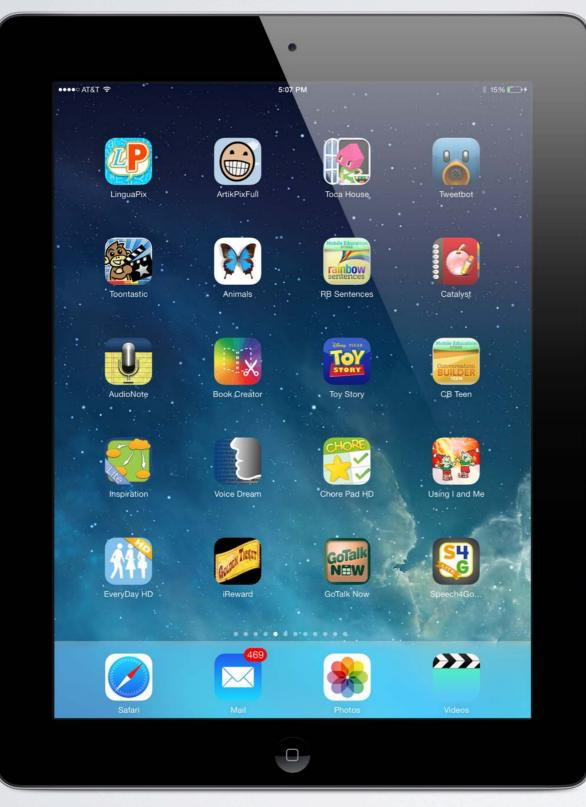
Using iPad to Create Content for Children with Special Needs Eric Sailers, M.A., CCC-SLP

Overview



iCreate

Free apps

Low-cost apps

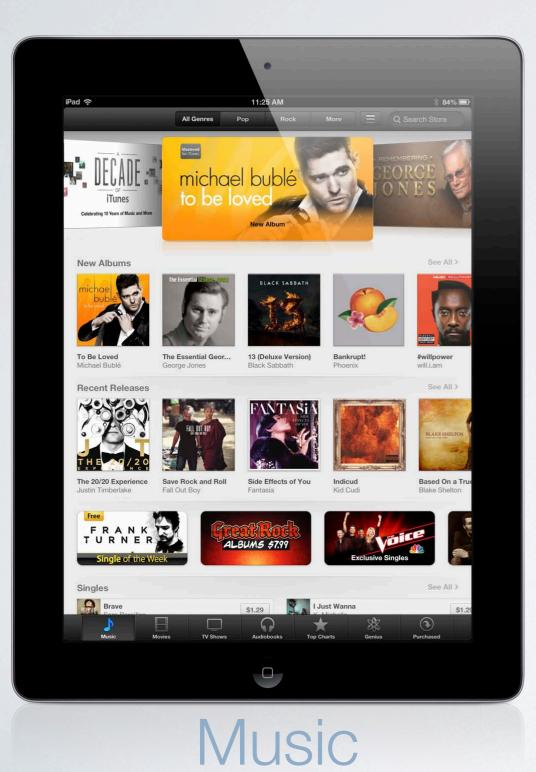
Specialized apps

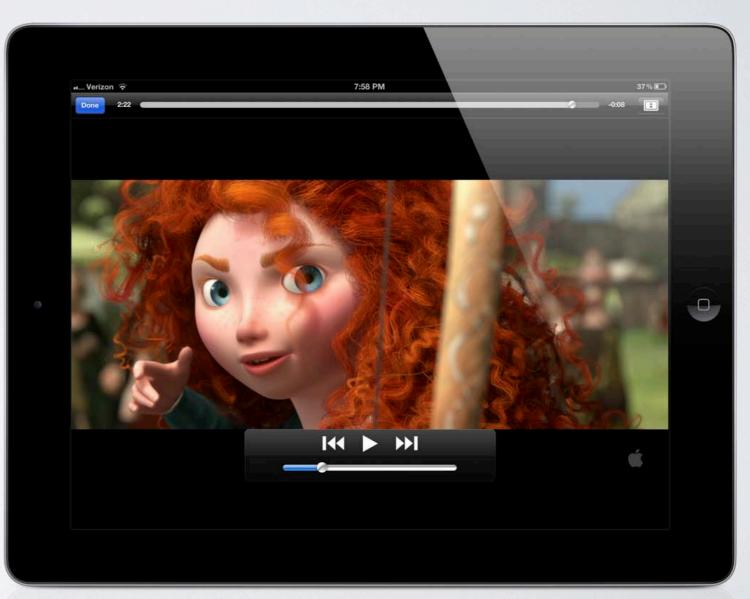
Q&A





iPad is great for consuming content.





Movies



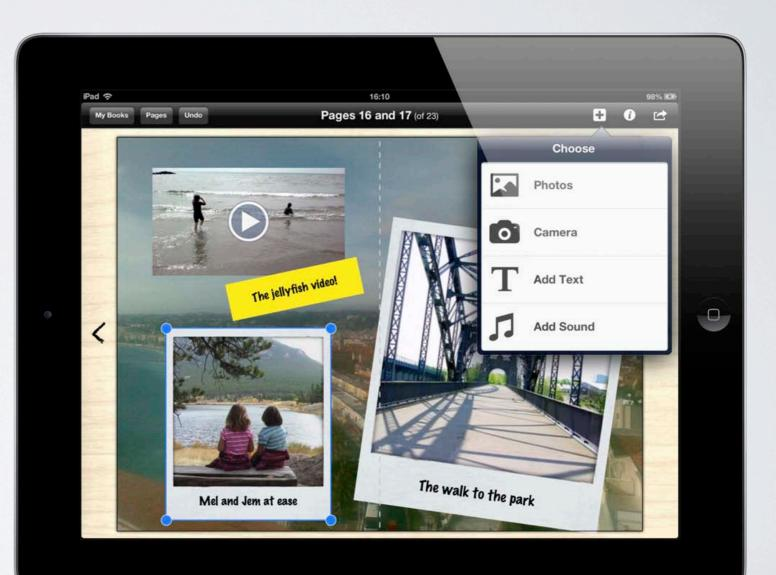


Games

Books

What about content creation on iPad?





Books

Art



iPad ᅙ 3:19 My Songs M ۶ 0 5 70 ¢ 0 an Rhythn 1000-0000 00-0000 00-000000 - ann the second and the second ď

Movies

Music

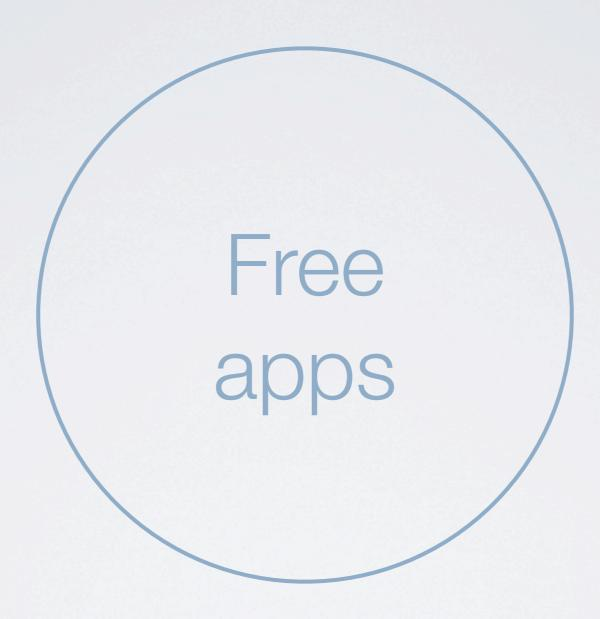
Create with iPad



Why Create Content?

- Individualize for children's needs
- Implement evidence based approaches
- Customize for children's interests
- Potential for sharing

It is better to create than to learn! Creating is the essence of life. - Julius Caesar









Safari



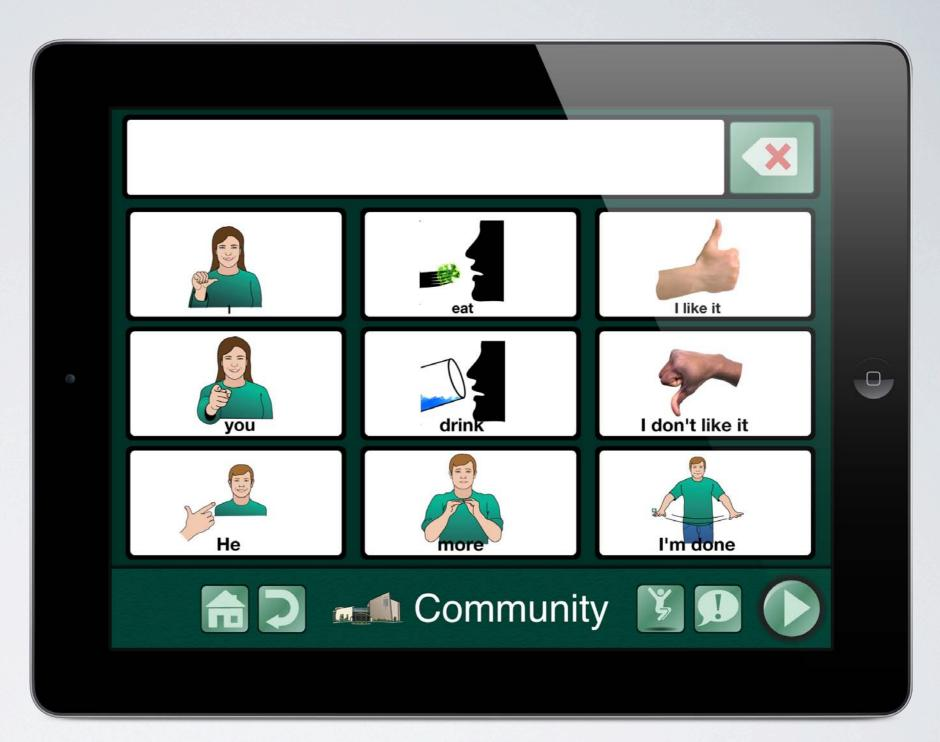


Point to the long Playdough.

 \Box

Create stories with text, images, and comprehension ?'s.
Interact with the stories by answering comprehension ?'s.
Import stories from the online sharing collection.






Create grid-based and scene-based AAC boards.
Use the built-in image library or personal photos.
Record your voice or use the built-in TTS feature.







Create schedules with illustrations or personal photos.
Add accessibility descriptions to your images.
Export your story to iBooks and email.







1. Create stories with picture or video.

Read the text with text-to-speech and word highlighting.
Share the stories as .pdf files.





Add custom content intuitively and with ease.
Implement custom content in various activities and tasks.
Target expressive language goals with group scoring.



Contact





http://www.facebook.com/EricSailersLLC



ericsailers.com

SymbolStix symbols by N2Y